

FTIR engine (FT-NIR spectrometer)



C15511-01

Compact spectrometer that can be incorporated into portable analytical instruments

The C15511-01 Fourier transform infrared spectrometer (FTIR) engine is compact enough to carry in just one hand. A Michelson optical interferometer and control circuit are built into a palm-sized enclosure. Spectrum and absorbance can be measured by connecting a PC via USB. It can be applied to real-time measurement performed on site without bringing the measurement sample into the analysis room as well as continuous monitoring.

The optical interferometer has a built-in light input section, beam splitter, fixed mirror, movable mirror (ϕ 3 mm), and photodetector. The photodetector acquires light intensity signals that vary depending on the position of the movable mirror. The optical spectrum is obtained by processing (Fourier transform) these light intensity signals.

The FTIR engine has a built-in semiconductor laser (VCSEL: vertical cavity surface emitting laser) for monitoring the movable mirror position, which allows spectrum measurement with high wavelength accuracy.

The product includes evaluation software with functions for setting measurement conditions, acquiring and saving data, drawing graphs, and so on. Furthermore, the dynamic link library (DLL) function specifications are disclosed, so users can create their original measurement software programs.

Features

- Compact: palm size
- Optical fiber input type
- ➡ High wavelength accuracy
- ➡ High S/N Suitable for diffuse reflection measurements and absorbance measurements
- Spectral response range: 1100 nm to 2500 nm

Applications

- Process analysis
- Material inspection
- **■** Farm product inspection
- Plastic sorting
- **■** Concrete strength measurement
- Film thickness measurement
- → Medical and healthcare equipment

Structure

Parameter	Specification	Unit
Optical interferometer	Michelson interferometer (with a built-in φ3 mm movable mirror)	-
Photodetector	InGaAs PIN photodiode	-
Light input method	Optical fiber input type*1 (with SMA connector)	-
Interface	USB 2.0	-
Dimensional outline*2	$49 \times 57 \times 76$ (excluding protrusions)	mm
Weight	Approx. 300	g

^{*1:} Optical fiber A17630-015 (core diameter: 600 µm, NA: 0.22)

^{*2:} Excluding protrusions of optical input parts and the like

Absolute maximum ratings

Parameter	Symbol	Condition	Value	Unit
Operating temperature	Topr	No dew condensation*3	+5 to +50	°C
Storage temperature	Tstg	No dew condensation*3	-20 to +70	°C

^{*3:} When there is a temperature difference between a product and the surrounding area in high humidity environment, dew condensation may occur on the product. Dew condensation on the product may cause deterioration in characteristics and reliability.

□ Optical characteristics [Ta=25 °C, light input through optical fiber (core diameter 600 μm, NA 0.22)]

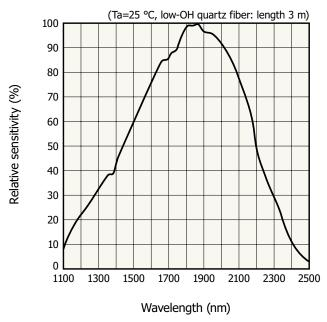
Parameter	Symbol	Condition	Min.	Тур.	Max.	Unit
Spectral response range	λ		-	1100 to 2500	-	nm
Spectral resolution (FWHM)*4	-	λ=1533 nm	-	5.7	8	nm
Wavelength reproducibility*5	λr	λ=1533 nm	-	-	0.5	nm
Wavelength temperature dependence	λTd		-0.06	-	+0.06	nm/°C
Signal-to-noise ratio*6 *7	S/N		10000	-	-	-

^{*4:} Wavenumber resolution (FWHM) equivalent to 25 cm⁻¹

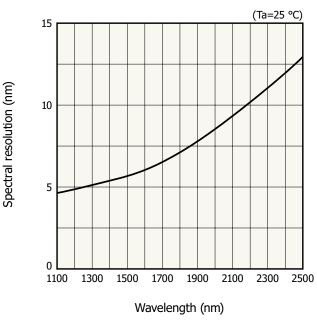
Electrical characteristics

Parameter	Min.	Тур.	Max.	Unit
A/D conversion	-	16	-	bit
Drive frequency	225	275	325	Hz
USB bus power current consumption	-	450	500	mA

Spectral response (typical example)



Spectral resolution vs. wavelength (typical example)



KACCB0602EA

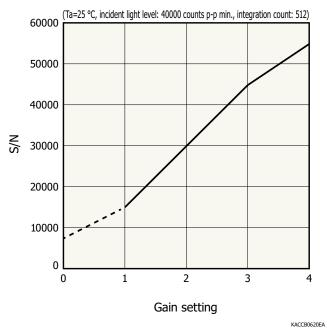
Note: Exceeding the absolute maximum ratings even momentarily may cause a drop in product quality. Always be sure to use the product within the absolute maximum ratings.

^{*5:} Variation (3 σ) of spectral peak values when λ =1533 nm laser light is measured 50 times in succession

^{*6:} Ratio of the peak value of the spectrum data when light is incident to the root mean square (rms) of noise in the dark state

^{*7:} Incident light level 40000 counts p-p min., integration count 512, gain setting 1 to 4

S/N vs. gain setting (typical example)



Evaluation software (accessory)

By installing the evaluation software (HmFTIR02Main.exe) into a PC, you can perform the following basic operations.

- · Acquire and save measured data
- · Measurement condition setting
- · Acquire spectrometer information (type no., serial number, spectral response range, etc.)
- · Display graphs
- Arithmetic function
 Compare against reference data (absorbance and the like)

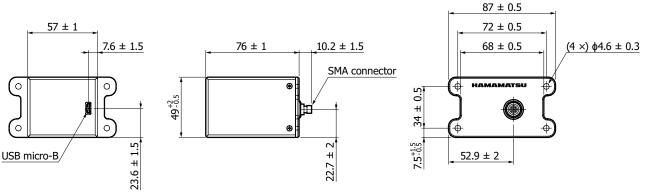
Note: Up to eight FTIR engines can be connected to a single PC and used.

Compatible OS: Microsoft® Windows® 10 (64-bit) Windows® 11 (64-bit)



Microsoft and Windows are registered trademarks of Microsoft Corporation in the United States and/or other countries.

Dimensional outline (unit: mm)



KACCA0449EA



Precautions

- · Do not apply excessive vibration or shock to the product. Excessive vibration or shock can misalign the internal optical components of the product.
- This product is classified as Class 1 under the laser standard IEC60825-1: 2014. Do not disassemble the product to prevent laser light from entering your eyes.

Accessories

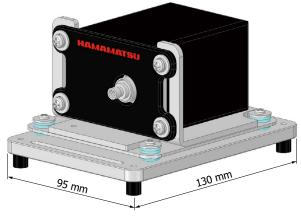
- · CD-ROM (instruction manual, evaluation software, etc.)
- · USB cable (USB 2.0 micro-B connector type)

Options (sold separately)

■ Optical fiber cable A17630-015

Connector	Specification
SMA on each end	600 µm core, NA=0.22, Low-OH Optical fiber, Length: 1500 mm, Metal covering, With CPS (Cladding Power Stripper)

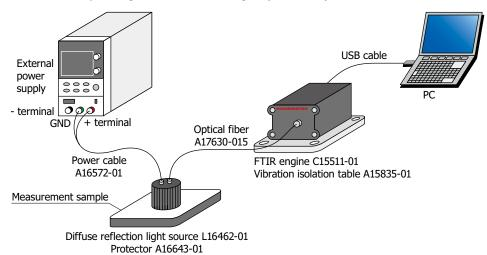
- Vibration isolation table A15835-01
- · Vibration isolation table equipped with FTIR engine



KACCC1025EA

- Connection example

A connection example using Hamamatsu FTIR engine (C15511-01) is shown below.



KACCC1182EC



Related products



Diffuse reflection light source L16462-01

This is a module with built-in lamps and an optical fiber for doing diffuse reflection measurement in near-infrared spectrophotometry. With this product, in which plural lamps and an optical fiber are arranged close to each other, the weak diffused light emitted from the sample can be detected efficiently.

Features

- **→** Compact: **\phi28.0** mm × 35.5 mm (excluding protrusions)
- Long life: 7000 hr (average)
- High detection efficiency (built-in multiple lamps)
- Wide wavelength range: 400 to 2500 nm

Related information

www.hamamatsu.com/sp/ssd/doc_en.html

- Precaution
- · Disclaimer
- Catalogs
- · Selection guide / Mini-spectrometers
- · Technical note / FTIR engine

Information described in this material is current as of March 2025.

Product specifications are subject to change without prior notice due to improvements or other reasons. This document has been carefully prepared and the information contained is believed to be accurate. In rare cases, however, there may be inaccuracies such as text errors. Before using these products, always contact us for the delivery specification sheet to check the latest specifications.

The product warranty is valid for one year after delivery and is limited to product repair or replacement for defects discovered and reported to us within that one year period. However, even if within the warranty period we accept absolutely no liability for any loss caused by natural disasters or improper product use. Copying or reprinting the contents described in this material in whole or in part is prohibited without our prior permission.

HAMAMATSU

www.hamamatsu.com

HAMAMATSU PHOTONICS K.K., Solid State Division

1126-1 Ichino-cho, Chuo-ku, Hamamatsu City, 435-8558 Japan, Telephone: (81)53-434-3311, Fax: (81)53-434-5184

Lis.A.: HAMAMATSU CROPORATION: 360 Footbill Road, Bridgewater, NJ 08807, U.S.A.; Telephone: (1)908-231-0960, Fax: (1)908-231-1218

Germany: HAMAMATSU PHOTONICS DEUTSCHLAND GMBH: Arzbergerstr. 10, 82211 Herrsching am Ammersee, Germany; Telephone: (49)8152-375-0, Fax: (49)8152-265-8 E-mail: info@hamamatsu.de

France: HAMAMATSU PHOTONICS FRANCE S.A.R.L.: 19 Rue du Saule Trapu, Parc du Moulin de Massy, 91882 Massy Cedex, France, Telephone: (33)1 69 53 71 00, Fax: (33)1 69 53 71 10 E-mail: info@hamamatsu.dr

United Kingdom: HAMAMATSU PHOTONICS IN LIMITED: 2 Howard Court, 10 Tewin Road, Welwyn Garden City, Hertfordshire, AL7 18W, UK, Telephone: (44)1707-29488, Fax: (44)1707-325777 E-mail: info@hamamatsu.co.uk

North Europe: HAMAMATSU PHOTONICS NORDEN AB: Torshamnsgatan 35, 16440 Kista, Sweden, Telephone: (46)8-509-031-01, Fax: (46)8-509-031-01 E-mail: info@hamamatsu.ti

Italy: HAMAMATSU PHOTONICS ITALIA S.R.L.: Strada della Moia, 1 int. 6 20044 Arese (Milano), Italy, Telephone: (46)8-509-031-00, Fax: (49)8-295 89 17 41 E-mail: info@hamamatsu.ti

China: HAMAMATSU PHOTONICS (CHINA) CO., LTD.: 1201, Tower B, Jiaming Center, 27 Dongsanhuan Bellu, Chaoyang District, 100020 Berjing, P.R. China, Telephone: (86)10-6586-6006, Fax: (86)10-6586-6006, Fax: (86)10-6586-6006, Fax: (86)10-6586-2866 E-mail: hpc@hamamatsu.com.cr Taiwan: HAMAMATSU PHOTONICS (CHINA) CO., LTD.: 13F-1, No.101, Section 2, Gongdao 5th Road, East Dist., Hsinchu City, 300046, Taiwan(R.O.C.) Telephone: (866)3-659-0080, Fax: (886)3-659-0081 E-mail: info@hamamatsu.com.tw